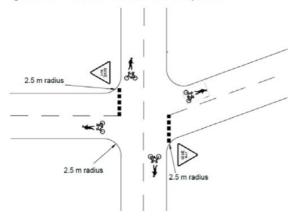






Figure 6.1: Intersection of shared paths



(a) Shared path with a shared path

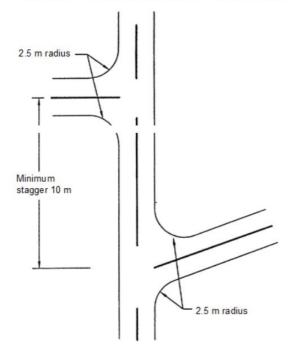
Contrasting surface

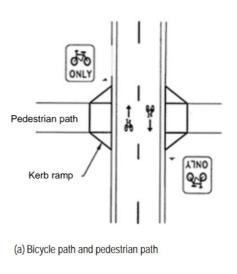
Barrier / kerb etc.

Flare entry where appropriate

(b) Separated path and pedestrian path

Figure 6.5: Example of a staggered T-intersection





Source: Extracts from Austroads Guide to Road Design Part 6A

Street and Highway Design

- > Experienced highway designers
- > MicroStation and AutoCAD
- > Specialties:
 - + Road Safety Barriers
 - + Raised Crossings
 - + Roundabouts (inc. compact)
 - + Raised Intersections
 - + Active transport infrastructure

Get in contact
SafeSystemSolutions.com.au

VIC | QLD | NSW TAS | NT | SA NZ (Safe System Audits)

